

Students: After reading "Connections," find words from the article in the word search below. The words to search for are in the word bank at the right side of the page. Draw a line through the words in the puzzle, and check each word off in the bank when located.

Let's Play Ball!

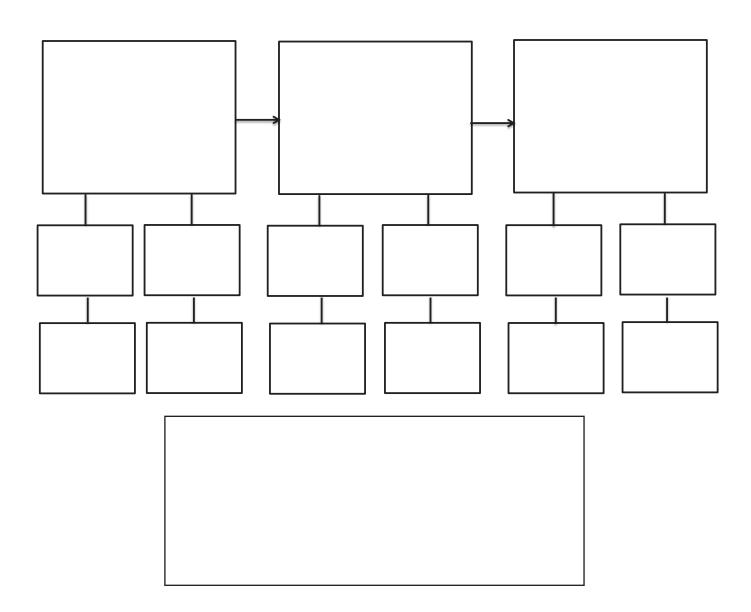
В	R	Р	U	N	Т	S	Т	N	I	0	Р	L	0
Α	G	U	R	Р	R	L	Α	S	Т	R	0	Р	S
L	Α	S	G	L	L	Α	В	Т	Ε	Κ	S	Α	В
L	М	Т	Т	В	F	L	Т	В	L	F	S	0	Ε
S	Е	Т	Н	Н	Υ	W	I	N	В	I	Ε	S	В
S	S	0	S	L	R	Н	N	Т	В	Е	S	F	R
0	Т	Р	Т	S	Ε	0	Ε	G	I	L	S	U	S
С	Ε	P	0	Ε	D	T	W	0	R	D	Ι	Т	С
С	Α	0	Р	Ι	В	N	I	I	D	G	0	В	С
Е	М	N	Р	L	В	L	U	С	N	0	N	0	0
R	S	Ε	Α	Α	S	0	P	0	L	Α	В	L	U
G	G	N	G	0	K	I	C	K	В	L	I	G	R
Y	S	T	E	G	T	P	L	Α	Υ	Ε	R	S	T
K	F	0	0	T	В	Α	L	L	0	Ι	R	N	S

RUGBY THROW-IN **SOCCER** KICK DRIBBLE **SPORTS** WIN **PLAYERS STOPPAGE** ATHLETIC **POSSESSION** F00TBALL OPPONENT **POINTS BALLS** COURT **TEAMS FUTBOL BOUNDS** FIELDGOAL **BASKETBALL GOALIE PUNT** GAMES





Students: After reading "Around the World," use information from the article to create a treemap of information about the three forces that impact a ball in motion. Name the three forces in the large boxes and record facts and details about each force underneath. Complete sentences are not needed. Draw a picture to show the forces that impact a ball in flight inside the bottom box.







Students: After reading "Wildville," create a story abut how the pangolin got its scales. Be creative and inventive as you think of imaginative, fictious way that this endangered creature may have gotten its full body armor of scales. Continue writing on the back of this paper to expand your tale!

How the Pangolin Got Its Scales




Answer Key

The Nation's Favorite Fun Family Newspaper Kidsville News! Brainworks Worksheet October Enrichment Activities Grades 3-6

Students: After reading "Connections," find words from the article in the word search below. The words to search for are in the word bank at the right side of the page. Draw a line through the words in the puzzle, and check each word off in the bank when located.

Parents/Teachers: Answers are below.

Let's Play Ball!



RUGBY THROW-IN **SOCCER** KICK DRIBBLE **SPORTS** WIN **PLAYERS STOPPAGE** ATHLETIC **POSSESSION FOOTBALL** OPPONENT **POINTS BALLS** COURT **TEAMS FUTBOL BOUNDS FIELDGOAL BASKETBALL GOALIE PUNT GAMES**

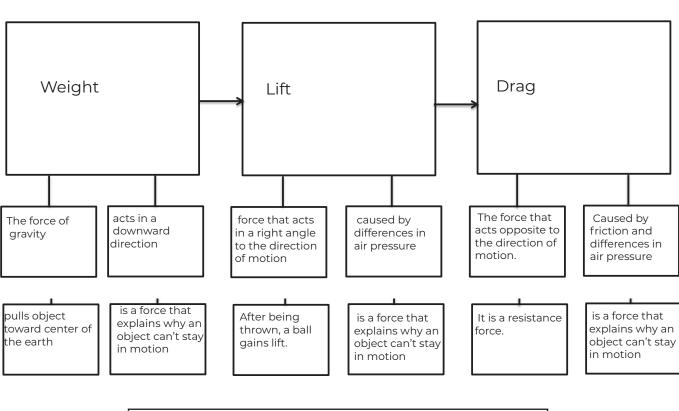


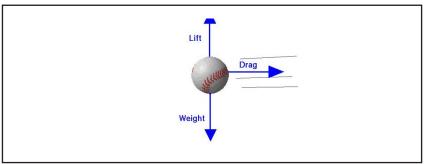
Answer Key

The Nation's Favorite Fun Family Newspaper Kidsville News! Brainworks Worksheet October Enrichment Activities Grades 3-6



Students: After reading "Around the World," use information from the article to create a treemap of information about the three forces that impact a ball in motion. Name the three forces in the large boxes and record facts and details about each force underneath. Complete sentences are not needed. Draw a picture to show the forces that impact a ball in flight inside the bottom box. Parents/Teachers: Answers are below. Pictures should be the child's own rendition.









Answer Key

Students: After reading "Wildville," create a story abut how the pangolin got its scales. Be creative and inventive as you think of imaginative, fictious way that this endangered creature may have gotten its full body armor of scales. Continue writing on the back of this paper to expand your tale! **Parents/teachers**: Stories will vary.

How the Pangolin Got Its Scales									