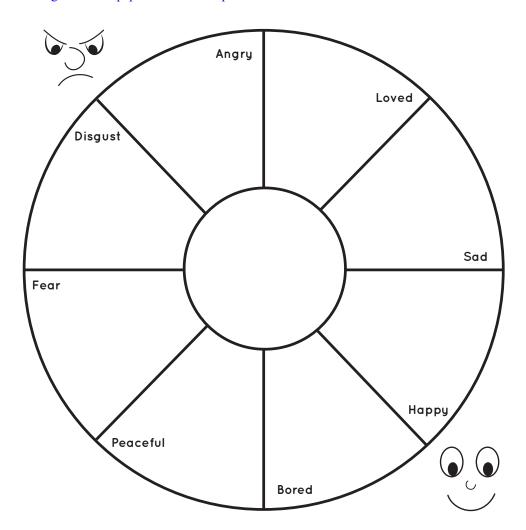


The Nation's Favorite Fun Family Newspaper Kidsville News! Brainworks Worksheet November Enrichment Activities Grades 3-6

Students: After reading "Connections," inside the emotions wheel below write a sentence about a time when you felt or experienced each emotion. If you need more space, the wheel can be drawn on a larger sheet of paper. Write in complete sentences.



Bonus box : Name other emotions here.





The Nation's Favorite Fun Family Newspaper Kidsville News! Brainworks Worksheet November Enrichment Activities Grades 3-6

Students: After reading "Around the World," find vocabulary words from the article that relate to the brain and central nervous system in the word search below. The word bank at the bottom of the page contains the words you are to find. Circle your answers inside the puzzle.

N	0	I	S	Ι	٧	S	Н	R	F	J	D	F	М	C
S	Ε	N	К	В	I	Υ	Ε	0	Z	Ε	\subset	F	Ε	Ε
N	U	R	Υ	D	D	S	А	Т	Ε	В	0	R	М	X
0	Т	E	٧	N	G	Т	L	0	В	0	Ε	J	0	Ε
Ι	Ε	0	А	0	Р	Ε	Т	М	D	В	\subset	W	R	R
Т	J	L	U	М	U	М	Н	S	R	F	×	D	Υ	C
0	G	Р	R	\subset	N	S	Υ	U	Q	W	К	Z	R	I
М	Р	×	N	К	Н	Д	М	Υ	G	D	Д	L	А	S
Ε	S	U	М	А	L	А	Н	Т	0	Р	Υ	Н	Т	Ε
R	\subset	E	R	Ε	В	Ε	L	L	U	М	М	N	I	S
Р	Ε	E	S	L	А	R	Ε	N	I	М	Ε	I	U	К
М	Ε	G	L	N	А	G	R	0	Ι	К	Т	А	Т	Ι
L	G	E	N	L	I	Т	Н	U	J	А	S	R	I	L
V	Ε	U	L	U	S	D	N	Υ	Z	I	R	В	Р	L
R	Υ	×	0	S	Н	Ε	L	М	Ε	Т	S	В	Т	S

Word Bank

nervous system
brain
organ
emotions
thought
memory
sleen

cerebrum
cerebellum
brain stem
pituitary gland
touch
movement
motor skills

Dank
hypothalamus
cells
amygdala
regulate
breathing
vision
temperature

hunger
healthy foods
exercise
helmet
challenge
vitamins
minerals



The Nation's Favorite Fun Family Newspaper Kidsville News! Brainworks Worksheet November Enrichment Activities

Grades 3-6

Students: After reading "Wildville," complete an "emotional intelligence in animals" story quilt using the template below. Draw your own pictures of the animals described in the article inside the top boxes. In the bottom boxes of the quilt, create pictures of the animals in settings that show each one displaying emotions such as grief or empathy. On the sides of the quilt write words that describe the pictured animals. Since we humans are mammals, add your name in the middle and draw a picture of yourself to show you are an intelligent animal, too.

<u> </u>	'S QUIL	.T	



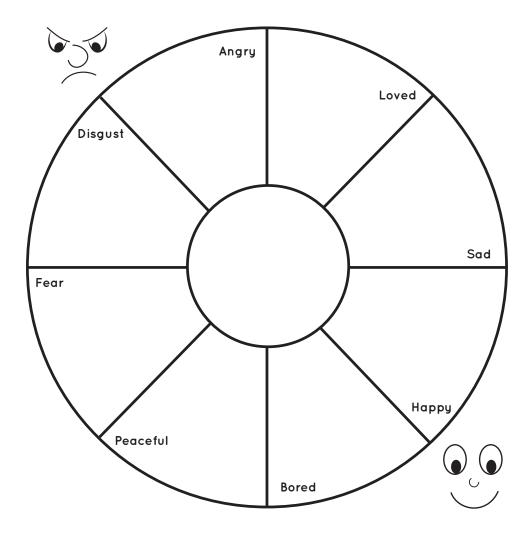
Answer Key

The Nation's Favorite Fun Family Newspaper Kidsville News! Brainworks Worksheet **November Enrichment Activities** Grades 3-6



Students: After reading "Connections," inside the emotions wheel below write about a time when you felt or experienced each emotion. If you need more space, the wheel can be drawn on a larger sheet of paper. Write in complete sentences.

Parents/Teachers: Emotions wheels will vary.



Bonus box: Name other emotions here.		

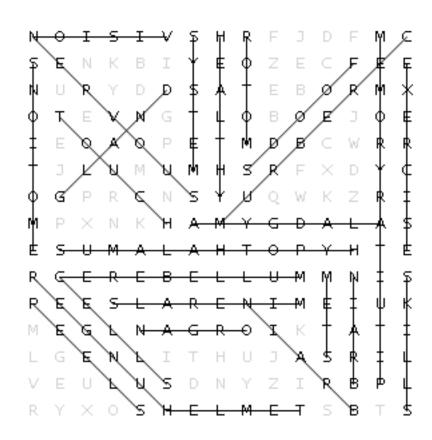


Answer Key

The Nation's Favorite Fun Family Newspaper Kidsville News! Brainworks Worksheet November Enrichment Activities Grades 3-6



Students: After reading "Around the World," find vocabulary words from the article that relate to the brain and central nervous system in the word search below. The word bank at the bottom of the page contains the words you are to find. Circle your answers inside the puzzle. **Parents/Teachers**: Answers are below.



Word Bank

nervous system
brain
organ
emotions
thought
memory
sleep

cerebrum
cerebellum
brain stem
pituitary gland
touch
movement
motor skills

hypothalamus cells amygdala regulate breathing vision temperature hunger healthy foods exercise helmet challenge vitamins minerals



The Nation's Favorite Fun Family Newspaper Kidsville News! Brainworks Worksheet November Enrichment Activities Grades 3-6

Answer Key



Students: After reading "Wildville," complete an "emotional intelligence in animals" story quilt using the template below. Draw your own pictures of the animals described in the article inside the top boxes. In the bottom boxes of the quilt, create pictures of the animals in settings that show each one displaying emotions such as grief or empathy. On the sides of the quilt write words that describe the pictured animals. Since we humans are mammals, add your name in the middle and draw a picture of yourself to show you are an intelligent animal, too.

Parents/Teachers: Story quilts will vary.

	 'S Q	,UILT	
00			**
35			
	=2	300	